

Production and Employment

WORK SHEET-1

Question & Answers

7. Answer the following questions.

1/2 Mark Questions

- 1. Consider the following statements.
 - Service sector provide high share of employment in 2009-10.
 - Agriculture sector provide high share of employment in 1972-73. ii.
 - Which of the above statement is correct.
- B. (ii) only
- C. Both (i) and (ii) D. None of the these
- 2. Manufacturing process related to which sector of an economy?
- 3. Find out the odd one.

Mining, Industries, fishing, forestry

- 4. Which sector provided high share of GDP in 2009-10?
- 5. Based on the relationship between the information in the first pair, complete the second pair.

Invisible production: Service sector :: Nature domination : ?

- 7. How much percentage of rural workers work in service sector in 2009-10?
- 8. Find out the odd one.

Milk vendor, Basket weaver, Tailor, Potter.

- 9. Which sub sector play a key role in the service sector?
- 10. Based on the relationship between the information in the first pair, complete the second pair.

Paid holidays: \$ Organised sector:: no work- no wage:?

- 11.GDP is the total value of _ produced during a particular year.
- 12. Most of the female workers working in which sector?

1 Mark Questions

- 13. What is organized sector?
- 14. What are the final goods?
- 15. What are the intermediate goods?
- 16. List out the aspects in the service sector. 17. Why most of the people want to work in organized sector?





Production and Employment

WORK SHEET-2

Question & Answers

6. Answer the following questions.

2 Mark Questions

- 3. Do you think the classification of economic activities into primary, secondary and service sectors is useful? Explain how.
- 4. What do you understand by underemployment? Explain with an example each from
- 5. For each of the sectors that we came across in this chapter why should one focus on employment and GDP? Could there be other issues which should be examined?
- 6. How is the service sector different from other sectors? Illustrate with few examples
- 7. What are the major sectorial changes took place in our economy?

4 Mark Questions

- 1. What are the differences between organized and unorganized sectors? 2. The workers in the unorganized sector need protection on the following issues:
- wages, safety and health. Explain with examples.





10th SOCIAL STUDIES – WORKSHEETS by Rambabu Sunkari

CHAPTER 3

Production and Employment

WORK SHEET-3

Information Skill

1. Read the following table and answer the below questions.

The following table shows the percentage of workers employed in different sectors in India in 1972-73 and in 2009-10, i.e. after 37 years.

India iii 1972 70 da		Industry	Services	
Year	Agriculture	Inclusion		
Year		11%	15%	
1972-73	74%	1170	2.50/	١
1972-75		22%	25%	
2009-10	53%	2270		

- a) What are the major changes that you observe from the above table?
- b) From what you have read before, discuss what could be some of the reasons for these changes.
- 2. Observe the Pictures and mention the sector which they belong to.



	NOT THE REAL PROPERTY AND ADDRESS OF THE PARTY	
100 Total 100 To	2	
1.		
	4.	
3.		
		The state of the s

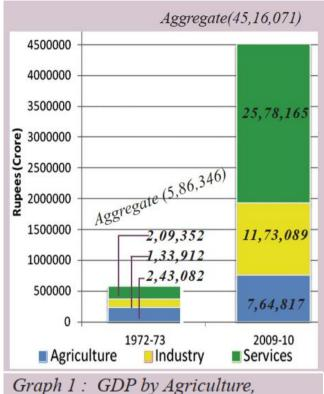


Production and Employment

WORK SHEET-3

Information Skill

3. Read the following table and answer the below questions.



Graph 1: GDP by Agriculture Industry and Service Sectors

- a) Which was the largest producing sector in 1972-73?
- b) Which was the largest producing sector in 2009-2010?
- c) How many times the total value of production of goods and services in India increased approximately between 1972-3 and 2009-10.







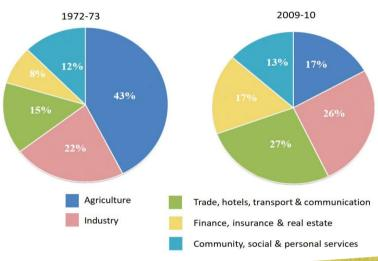
Production and Employment

WORK SHEET-4

Information Skill

3. Read the following pie charts and answer the below questions.

Graph 2 Share of different sectors in Gross Domestic Product



- What are the sub-sectors in service sector? i.
- Which sub-sectors provide major share of GDP in service sector? ii.
- Which sector share in GDP decreased from 1972-73 to 2009-10? iii.
- Which sector share in GDP increased from 1972-73 to 2009-10? iv.

2. Read the following table and answer the below questions.

Table: 1 Distribution of Workers in India, 2009-2010 (%)

Sector	Place of Residence		Sex		All workers
	Rural	Urban	Male	Female	
Agriculture Sector	68	8	47	69	53
Industry Sector	17	34	34	16	22
Services Sector	15	58	19	15	25
Total	100	100	100	100	100

- a) Most of the urban workers work in which sectors?
- b) Most of the women workers work in which sector?
- c) What is the share of rural works in service sector?
- d) Which sector provided highest employment for all workers?



10th SOCIAL STUDIES – WORKSHEETS by Rambabu Sunkari

CHAPTER 3

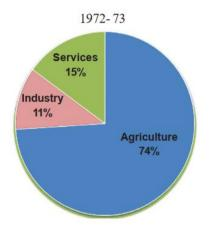
Production and Employment

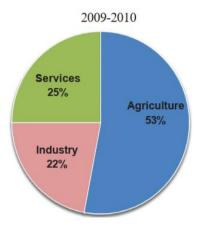
WORK SHEET-4

Information Skill

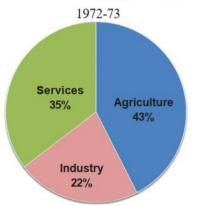
3. Read the following pie chart and fill the following table.

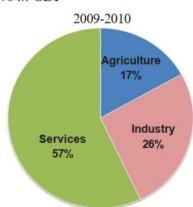
Graph 3: Sectoral shares of employment





Graph 4: Shares of three sectors in GDP





S ector Employment (%)		Gross Domestic Product (%)			
	S ector	Employn	nent (70)	1972-73	2009-10
J. Commission	1972-73	2009-10	17/2 //		
_					
	Agriculture				
_	T. I. store				
	Industry				
	Services				





10th SOCIAL STUDIES – WORKSHEETS by Rambabu Sunkari

CHAPTER 2

Production and Employment

WORK SHEET-5

Information Skill

4. Read the following pie chart and make pie chart on it.

Table 2 Contribution of organised and unorganised sectors

Sector	Contribution (% of total)			
50001	Employment	Gross Domestic Product		
Organised	8	50		
Unorganised	92	50		
Total	100	100		

2.The value of GDP is given in the following table. Compute the growth rate of GDP as shown for 2010-11.

Year	GDP (in rupees crores)	Percentage change in GDP over the previous year	= Growth Rate of GDP
2009-10	45,16,000	-	-
2010-11	49,37,000	[(49,37,000 – 45,16,000)/ 45,16,000] *100	= 9.32 %
2011-12	52,44,000		
2012-13	55,05,000		





10th SOCIAL STUDIES – WORKSHEETS by Rambabu Sunkari

CHAPTER 3

Production and Employment

WORK SHEET-5

Information Skill

3. Classify the following list of occupations under agriculture, industry and service sectors. Give reasons for your classification.

Occupation	Classification	
Tailor		
Basket weaver		
Flower cultivator		
Milk vendor		
Fishermen		
Priest		
Courier		
Workers in match factory		
Money lender		
Gardener		
Potter		
Bee-keeper		
Astronaut		
Call centre employee		



